



MASTED FORKLIFT TRUCKS

M30/M50 2 models, 4 versions to choose from







MANITOU: AT YOUR SIDE ON ANY CONSTRUCTION SITE

The M range is Manitou's most established range. Unparalleled in the market, this range was developed with more than **50 years of working experience**, **innovations, and listening to our users.**

Renowned for their **sturdiness** and **performance** even in very extreme conditions, the all-terrain Manitou forklift trucks go where others do not!

In combining **simplicity** and **productivity**, the new M30 and M50 fork-lift trucks are essential allies for your construction sites.

The **power** and the **manageability** of the M30 and M50 allow you to carry out your **handling duties in complete safety.**

MANITOU









SIMPLICITY

Simplified USAGE and MAINTENANCE

COMMONALITY across all models

Spacious cab with a panoramic view



- Full glass cabin, with automatic door locking in the open position.
- Suspended cabin reducing vibrations for the operator.
- Efficient heating and ventilation as standard, air conditioning (optional).

Ergonomic levers



The user benefits from being ideally positioned to use the controls which are naturally located within easy reach.



Very tight turning radius **3.10** m

M 30 / M 50



EASE OF MAINTENANCE whatever the model

When the bonnet is **fully open** complete access **can be gained** to the engine, gauges, filters and lubricators, to reduce the maintenance time and to help prevent downtime.



Shock Absorber

As standard, Shock Absorber technology keeps the load stable no matter the state of the ground on which you are manoeuvring.



QUICK AND SAFE ACCESS

via a large door and a non-slip step

PRODUCTIVITY

PERFORMANCE and STURDINESS

Power: 75 HP

New generation **STAGE 3B** engine with particle filter.



BB

Flexible transmission

Torque convertor gives the operator a selection of gears suitable for high performance on all ground conditions.

MANITOU

M50-4

Energy saving

Fuel consumption reduced by up to 13%.

Exceptional all terrain capability

Large diameter front wheels with good load distribution on both axles with central differential locking system. Available in 2 wheel drive and 4 wheel drive.

Lifting height up to

· 7 m



Rear axle can move through a wide angle



43 cm

Good ground clearance

M 30 / M 50



Its **width** ensures the fork-lift truck has better stability for extra safety for lateral loading.





MASTS

M 30 / M 50

	Forklift	Mast	Free lift	Height of mast	Height of mast	Height with Max Capacity. (m)		Capacity at Max. Height (kg)	
	type	(m)	(mm)	fully retracted (mm)	extended (mm)	Including sideshift	Not including sideshift	Including sideshift	Not including sideshift
Full visibility duplex	M 30	3.00	130	2305	4045	3.00	3.00	3000	3000
	M 50		-	2560	4115			4700	5000
	M 30	3.30	130	2455	4345	3.30	3.30	3000	3000
	M 50		-	2710	4415			4700	5000
	M 30	3.50	130	2555	4545	3.50	3.50	3000	3000
	M 50		-	2810	4615			4700	5000
	M 30	3.70	130	2715	4745	3.70	3.70	3000	3000
	M 50		-	2910	4815			4700	5000
	M 30	4.00	130	2905	5045	4.00	4.00	3000	3000
	M 50		-	3060	5115			4700	5000
	M 30	4.50	130	3155	5545	4.00	4.00	2800	2900
	M 50		-	3305	5615			4050	4500
	M 30	5.00	130	3405	6045	4.00	4.00	2400	2600
	M 50		-	3560	6115	4.00		3600	4000
	M 30	3.00 3.30	1383	2305	3962	3.00	3.00	3000	3000
	M 50		1528	2585	4117			4700	5000
	M 30		1533	2455	4262	3.30	3.30	3000	3000
Free lift duplex	M 50		1678	2735	4417			4700	5000
	M 30	3.50	1633	2555	4462	3.50	3.50	3000	3000
	M 50		1778	2835	4617			4700	5000
	M 30	3.70	1793	2715	4662	3.70	3.70	3000	3000
	M 50		1878	2935	4817			4700	5000
	M 30	4.00	1983	2905	4962	4.00	4.00	3000	3000
	M 50		1978	3085	5517			4700	5000
Full visibility triplex	M 30	5.50	-	3055	6725	4.00	4.00	1500	2000
	M 30	3.70	1283	2205	4662	3.70	3.70	3000	3000
Free lift triplex	M 50		1265	2310	4805			4700	5000
	M 30	4.00	1383	2305	4962	4.00	4.00	3000	3000
	M 50		1365	2410	5105			4700	4700
	M 30	4.30	1533	2455	5262	4.00	4.30	2900	3000
	M 50		1465	2510	5404		4.00	4050	4500
	M 50	4.50	1540	2585	5605	4.00	4.00	3600	4000
	M 30	4.70	1633	2555	5662	4.00	4.00	2600	2700
	M 50		1600	2645	5805			3350	3700
	M 30	5.00	1793	2715	5962	4.00	4.00	2400	2600
	M 50		1715	2760	6105			3000	3300
	M 30	5.50	1983	2905	6462	4.00	4.00	1500	2000
	M 50		1865	2910	6601			2150	2400
	M 30	6.00	2233	3155	6962	4.00	4.00	1600	1800
	M 50		2040	3085	7105			1800	2000
	M 30	6.50	2483	3405	7462	4.00	4.00	1200	1350
	M 30	7.00	2733	3655	7962	4.00	4.00	900	1000



MANITOU SERVICES

M 30 / M 50



Tailor-made finance to make the best use of your funds

You can plan the purchase of your forklift with peace of mind by using MANITOU^{*} financing opportunities.

You will have simple solutions adapted to your needs and seasonal requirements. If you want to make a rapid investment, consider asking us for a personalised proposal to take your situation into account.

* MANITOU Finance solutions are available in certain countries.

MANITOU maintenance contract

2 levels of maintenance adapted to your needs. You are sure of:

- equipment always in good working condition
- a reduction of repair costs as a result of regular servicing
- authentic standardised services

MANIPLUS extension of guarantee

With **MANIPLUS** you can take out an extension of guarantee of 12 or 24 months.

EASY MANAGER

A simple and flexible system for fleet management (with or without geolocation) to provide optimum service from your machines. EASY MANAGER gives you:

- real-time materials management
- simple and easy way of managing your machinery activity and maintenance
- maximise your asset and safeguard your equipment

MANITOU spare parts

Utilising genuine MANITOU spare parts is sure to prolong the best performance capability of your machine. Your MANITOU dealer has access to a stock of 70,000 part numbers, available in 24 hours in Europe (48 hours outside Europe).









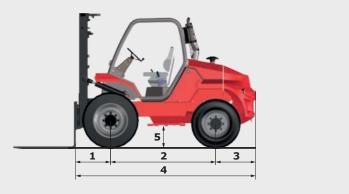


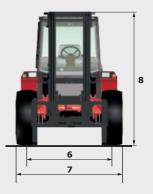
. Labour



M30-2 M30-4 M50-2 M50-4

	M30-2	M30-4	M50-2	M50-4				
Lifting								
Max. capacity	3000 kg at	500 mm CDG	5000 kg at 600 mm CDG					
_ifting height (standard mast)		3.70	0 m					
Max. lifting height	7.	00 m	6.00 m					
Unladen time								
Lifting	0.	5 m/s	0.5 m/s	0.4 m/s				
Lowering	0.	5 m/s	0.4 m/s	0.3 m/s				
Tyres								
Forward	14.5 R20 18PR MPT80 TL	400/70-20 150B T37 STAB TL	18-19.5 18PR 166A6 TL	18-22.5 163A8 MPT-06 T				
Backward	10R 17.5 134/132 M G291	10.5/80-18 10PR TG42 TL	10 R 17.5 134/132M G291	340/80 R18 XMCL 143A8				
Braking								
Service brake		oil immersed multi-disc br	aking on front/rear axles					
Parking brake	oil immersed multi-disc mechanics on the front axle							
Engine	PERKINS - STAGE 3B							
Гуре	PERKINS 854F-E34T							
Cubic capacity	3400 cm ³							
Power	75 HP / 55.5 kW							
Max. torque	318 Nm at 1400 rpm							
Injection	direct							
Cooling	water							
Laden drawbar pull	4670 daN	6290 daN	6090 daN	10220 daN				
Transmission		torque co						
Gearbox	mechanical							
Reversing shift	electro-hydraulic							
Number of gears (forward/reverse)	4/4							
Max. travel speed								
(may vary according to applicable regulations)	22	km/h	24 km/h					
Front axle differential lock	yes	no	yes	no				
Control for 2/4 wheel drive	no	yes	no	yes				
Controls		hydro-proportional leve	ers for all movements					
Hydraulics								
Pump	gea	r pump	gear pump 97 l/min - 230 bar					
•	97 l/mir	n - 245 bar						
Capacities								
Hydraulic oil		80						
Fuel		85						
Unladen weight (with standard mast forks)	5290 kg	5485 kg	7920 kg	8190 kg				
Dimensions								
 Front wheel centre to carriage 	0.	70 m	0.77 m	0.76 m				
2. Wheelbase	1.	99 m	2.06 m	2.12 m				
3. Rear wheel centre to rear face	0.	76 m	0.92 m	0.86 m				
4. Overall length to carriage	3.	44 m	3.75 m	3.74 m				
5. Ground clearance	0.37 m	0.38 m	0.36 m	0.43 m				
6. Inside tyre width	1.55 m	1. 52	1.60 m	1.62 m				
7. Overall width	1.90 m	1.92 m	2.05 m	2.08 m				
8. Overall height	2.	45 m	2.42 m	2.43 m				
Standard forks (length x width x thickness)	1200 x 1	25 x 40 mm	1200 x 15	50 x 60 mm				
Turning radius	3.10 m	4.27 m	3.40 m	4.57 m				
Tilt standard mast (forward/backward)	6°	/ 12°	15°	/ 15°				
Noise and vibration								
Noise at driving position (LpA)		76	dB					
Environmental noise (LwA)		104 dB						
Vibration to whole hand/arm		<2.5 m/s ²						
Vibration on driver's body		2 m						





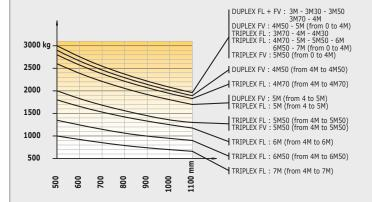
FT068EN_M30_M50_0313.indd

M30-2 M30-4 M50-2 M50-4

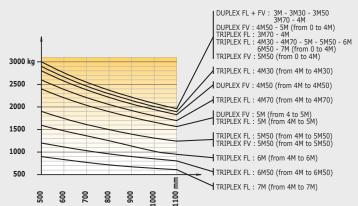


M 30

Without sideshift attachment

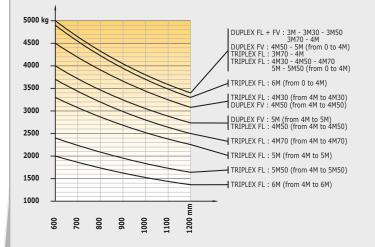


With sideshift attachment

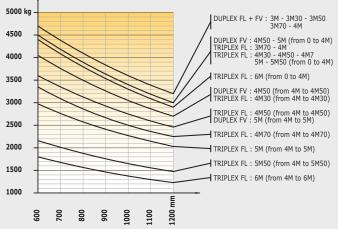


M 50

Without sideshift attachment



With sideshift attachment



FV = Full Visibility FL = Free Lift TDL = Sideshift attachment

This brochure describes versions and configuration options for MANITOU products which may be fitted with different equipment. The equipment described in this brochure may be standard, optional or not available depending on version. MANITOU reserves the right to change the specifications is hown and described at any time and without prior warning. The manufacture is not liable for the specifications given. For more information, contact your MANITOU dealer. Non-contractual document. Product descriptions may differ from actual products. List of specifications is not comprehensive. The logos and visual identity to the company are the property of MANITOU and may not be used without authorisation. All rights reserved. The photos and diagrams contained in this brochure are provided for information only. MANITOU EAA - Limited company with board of directors - Share capital: 39,547,824 euros - 857 802 508 RCS Nantes

FT068EN_M30_M50_0313.indd

Your nearest **MANITOU** dealer:





Head office: B.P. 249 - 430 rue de l'Aubinière - 44158 Ancenis Cedex - France Tel: 00 33 (0)2 40 09 10 11 - Fax: 00 33 (0)2 40 09 10 97 www.manitou.com